Word Work

Date:

1.RF.3.4 1.RF.3.5

Words with I-blend

- Highlight the I-blend of each word.
- Say the **I-blend** sound as you touch it.
- 3. Trace and say the word.
- Draw a picture of the word.

flap

black

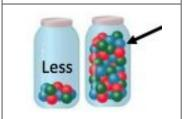
MUST KNOW Words--Draw a picture, trace, outline and say each word.

1.RF.4.4



little

a s k



Word Work

ABC Order


1.RF.2.4

Circle the first letter of each word.

- 2. Find the circled letters on the alphabet and circle them.
- 3. Write the words in ABC order.

flap glass black plant

- 1. _____
- 2. _____
- 3.
- 4. _____



Word Work

Substitute Sound

Change the middle or ending letter of each word to make a new word.

1.RF.3.3



a









flap















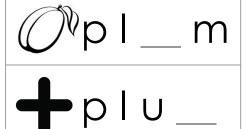














Watch-Out Words!

Write the word that best completes each sentence.

1.RV.2.1

one

won

I have _____ pig.

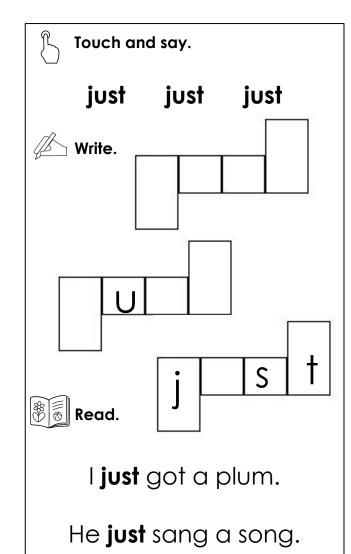
We _____ the game.

Word Work Homework


"The Daisy" NG-Unit 2 Week 3, **Page 98**

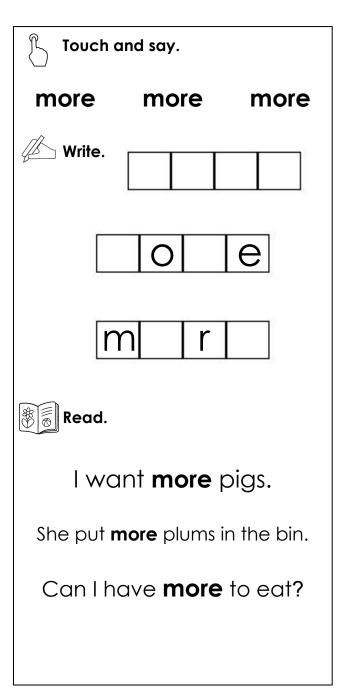
Date:

1.RF.4.4



I **just** tossed her the ball.






Word Work Homework

"The Daisy" NG-Unit 2 Week 3, Page 98

Date:

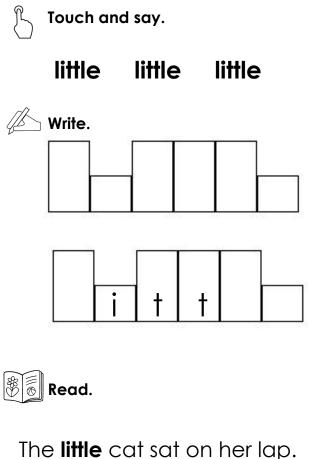
1.RF.4.4



I will help **her** do a flip.

Put **her** cap on the peg.

The dog likes her.



Will the **little** duck flap its wings?

The black bug is **little**.

